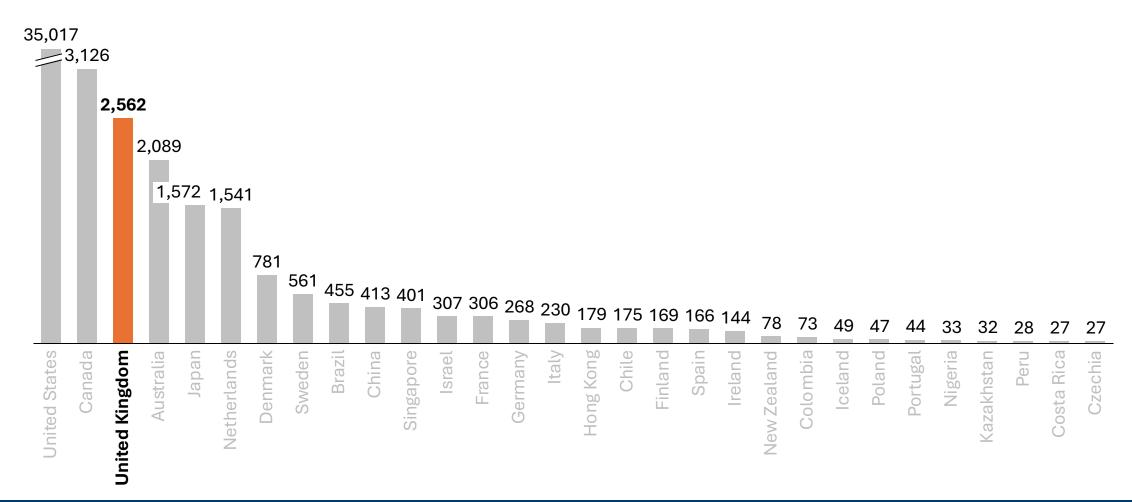
Market scan: UK pensions landscape

By Fiona Reynolds, Dr David Pinkus, Jorge Sanchez Cumming



The UK pension system is the 3rd largest pension system in the world by total assets...

Total pension assets; \$Bn of USD

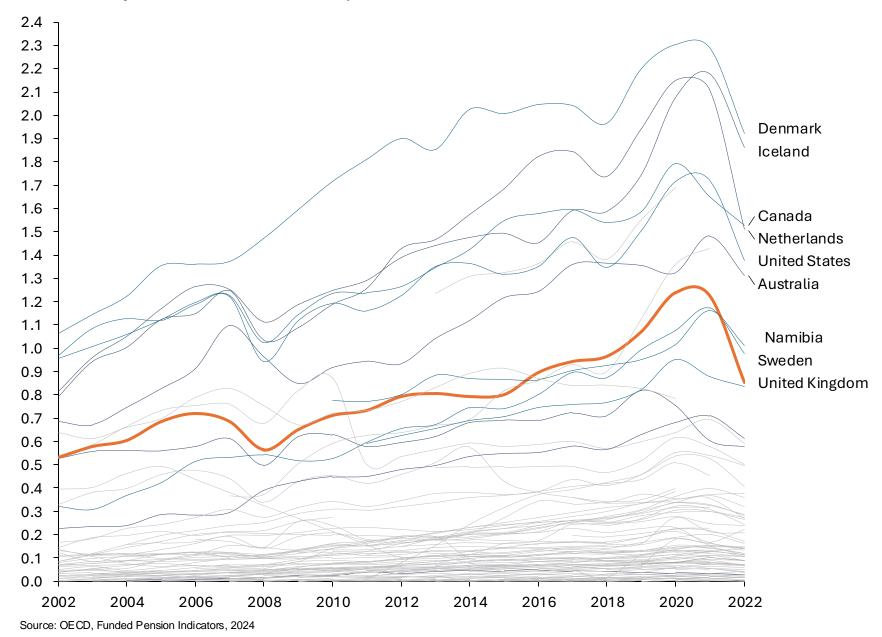




...but ranks 9th when adjusting for the size of its economy

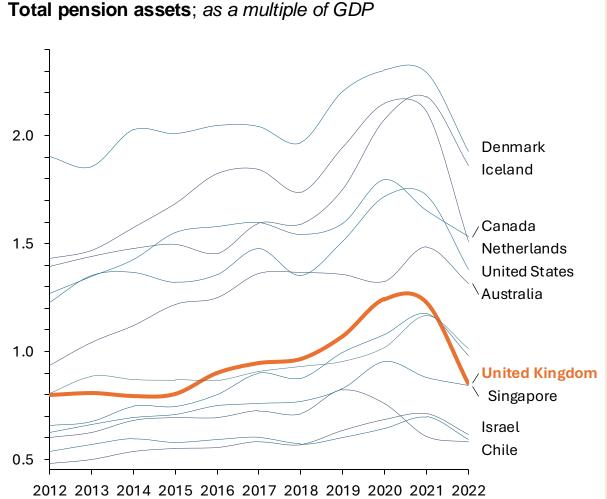
Total pension assets; as a multiple of GDP

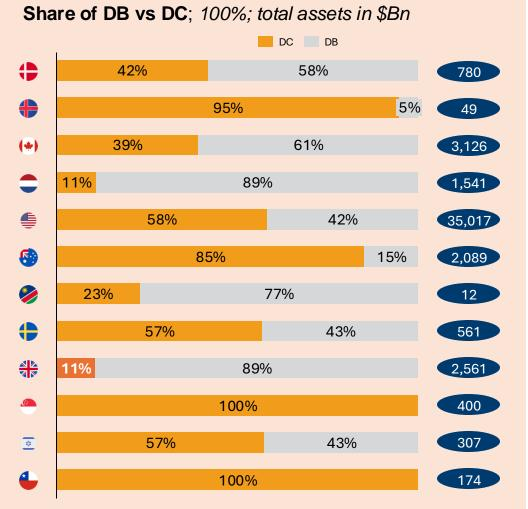
Note: Excludes Isle of Man, and Lichtenstein;



Coller Pensions Institute

Unlike other leading countries, most assets in the UK are held under DB schemes...





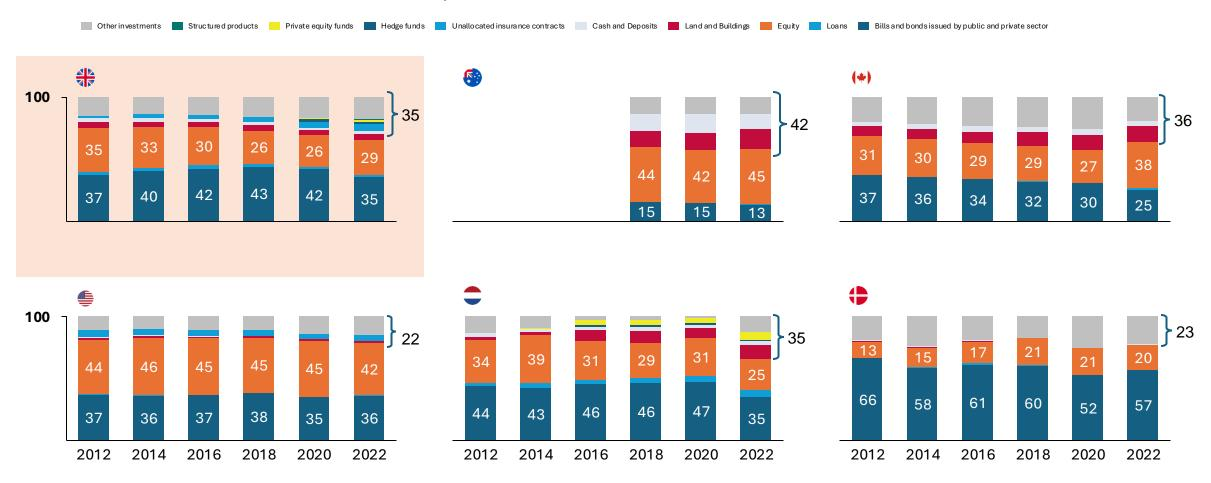


Source: OECD, Funded Pension Indicators, 2024

Note: Excludes Isle of Man

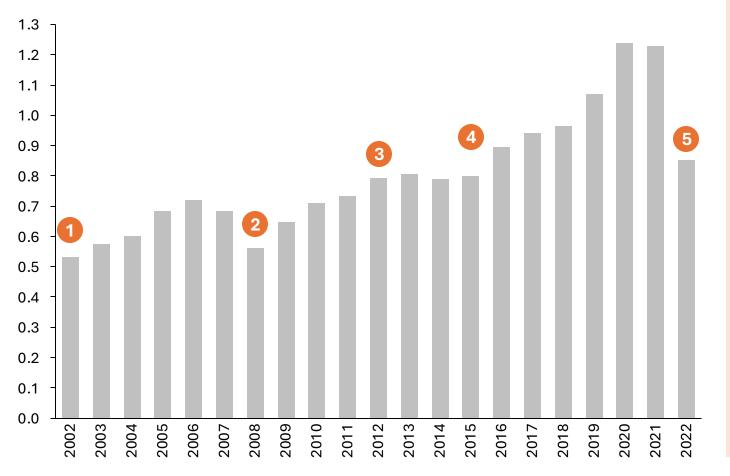
Pension assets in the UK have comparatively more exposure to bonds than peers such as Australia and Canada

Allocation of assets invested in autonomous pension funds; 100%



Pension assets in the UK had seen steady year-on-year increases until COVID

Total pension assets in the UK; as a multiple of GDP



Events shaping the UK's pension market over the last 20 years

- Pension Act of 2004 relaxed the stringency of minimum funding requirements for pensions, allowing more capital to be invested
- The fall on interest rates during the GFC meant a "double-whammy" on pension assets, as equities decrease, and funding requirements increased with growing liabilities
- The gradual introduction of auto-enrolment in 2012 and workplace pensions saw a meaningful increase in the number of employees contributing to a pensions (e.g., contributions from private sector employees grew from 39% to over 75%)
 - Pension assets grew at market rates from 2017 to 2021, outpacing GDP
 - The equities downturn and a sharp decrease in interest rates in the wake of COVID, in addition to the UK's Mini-
- budget of September 2022 had a meaningful effect on total pension assets in the UK as well as other markets with significant pension assets

UK's pension systems lags versus that of other comparable countries and is facing a series of serious challenges today

High fragmentation of funds

The UK has over 6,200 DB and DC funds versus leading countries like Australia, where the 16 largest funds hold up to 70% of total pension assets

Limited investment in the UK

Around 5% of pension assets are invested in UK assets (equities, bonds, or real assets), while Australia and The Netherlands invest over 30% of pension assets in the local economy

What are the biggest challenges facing the UK pension system today

Insufficiency of state pensions

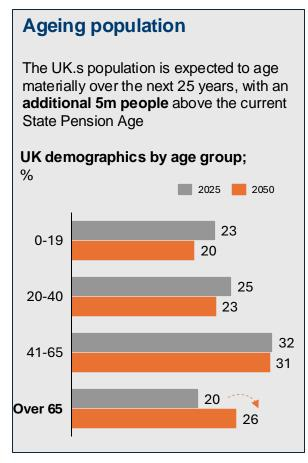
At £221 per week, the full state pension for the UK lags countries like the Netherlands, who offer 20% more¹ in state pension

Low contributions to workplace pensions

The minimum contribution set for employers on workplace pensions is 3%, markedly lower than Australia with 10.5% and the Netherlands with 11.5%; moreover, in both countries, contributions are mandatory

Current fee-structures undermine performance

The cap government-mandated cap on 0.75% per year on the total cost of managing pension funds dos not incentivise active and performance-oriented investment



Assumes 68.1m people in 2025, and 71.6m in 2050

...with tangible solutions that have been tested in other geographies

